

HORVEST

LOOMIS

SINGLE-FAMILY HOMES

BLACKPINE







OVERVIEW

Harvest pays homage to the storied heritage and agrarian culture of Loomis. On a site which was once home to wetlands, a pear orchard and a small enclave of homes, an architecturally distinct community will rise, following the same historical path of the 'fruit shed' genre with modern farmhouse and California-style residences nestled between pockets of parkland and major transit arteries.









$\mathsf{C} \ \mathsf{O} \ \mathsf{M} \ \mathsf{M} \ \mathsf{U} \ \mathsf{N} \ \mathsf{I} \ \mathsf{T} \ \mathsf{Y}$

Harvest pulls together everything that makes Loomis great. It stands in between the allure of a small town's sense of community and the pull of vibrant experiences. A place where neighbors are friends, where you can find just about any product or service, and there is always something new to discover.

S M A L L T O W N C H A R M

Harvest at Loomis is just minutes from Antelope Creek on one side and verdant parkland on the other. From Pocket Park, located on site, to Loomis Basin Community Park, baseball fields and bird sanctuaries, farms and nature reserves, Harvest is positioned at the heart of nature.



U R B A N E N E R G Y

The center of Loomis is just around the corner. Here, you'll find an eclectic mix of restaurants and cafes that serve a variety of cuisine, fitness centers, lifestyle programming and colorful experiences that give you the urban energy of a city, without the hassle.

F A M I L Y C U L T U R E

Schools for every age surround Harvest at Loomis, from elementary to high school. The tight-knit community is perfect for families looking for a nurturing environment, where everything is right around the corner.



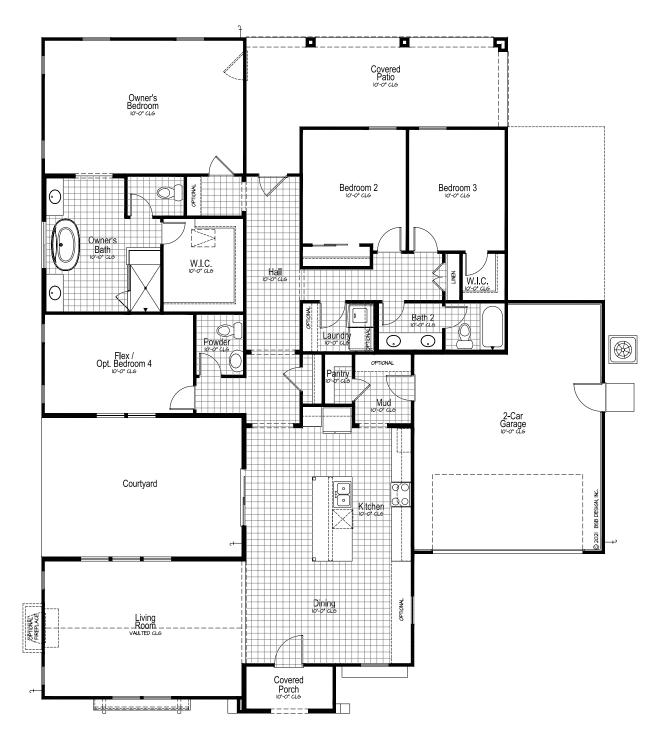






RESIDENCE ONE

2,454 SF



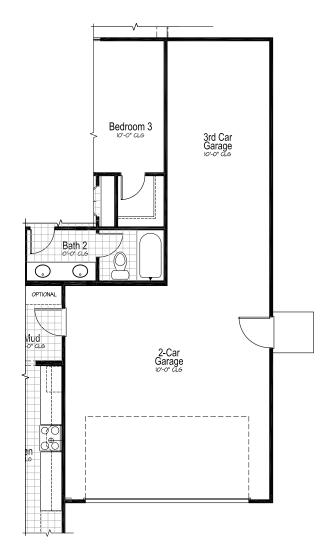
Main Floorplan



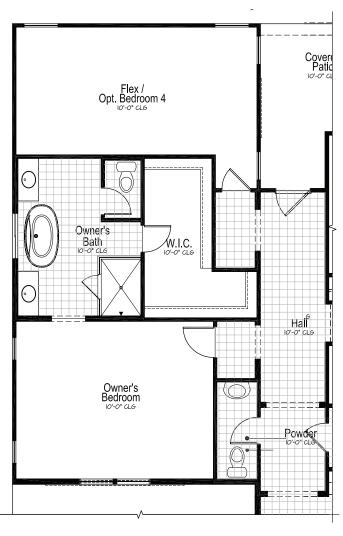


RESIDENCE ONE

2,454 SF



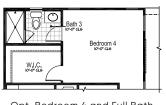
Opt. 3rd Car Garage



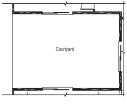
Alt. Owner's Bedroom Layout



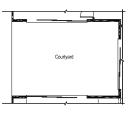
Opt. Bedroom 4 and Full Bath



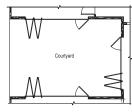
Opt. Bedroom 4 and Full Bath @ Alt. Master Bedroom



Opt. Sliding Glass Doors



Opt. Multi-Slide Doors



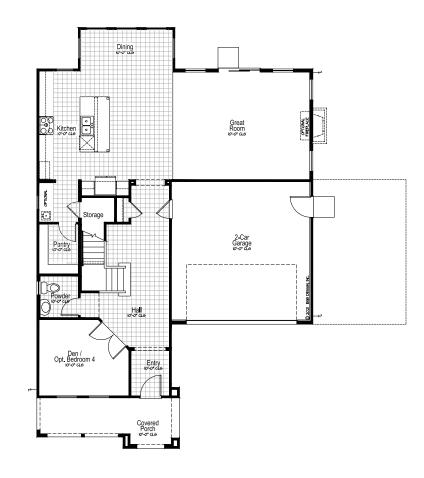
Opt. Bi-Fold Doors

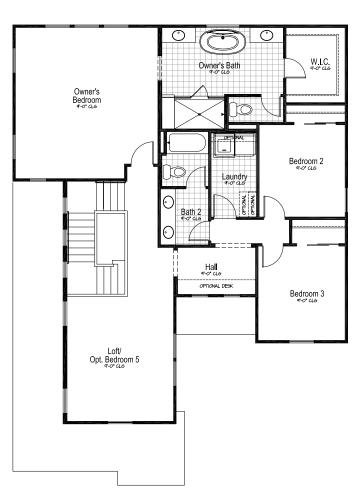




BLACKPINE RESIDENCE TWO

2,727 SF





Main Floorplan

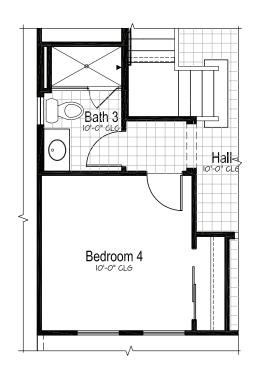
Upper Floorplan



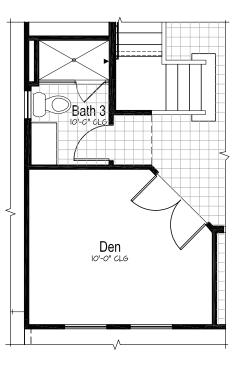


RESIDENCE TWO

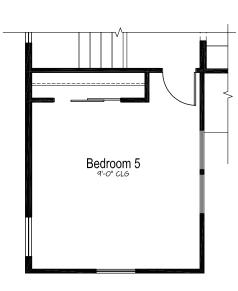
2,727 SF



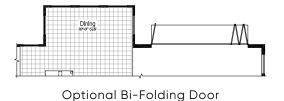
Optional Bedroom 4 w/ Bath 3

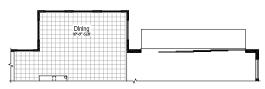


Optional Bath 3

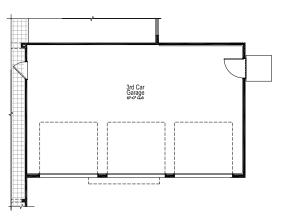


Optional Bedroom 5 @Loft





Optional Multi-Slide Door



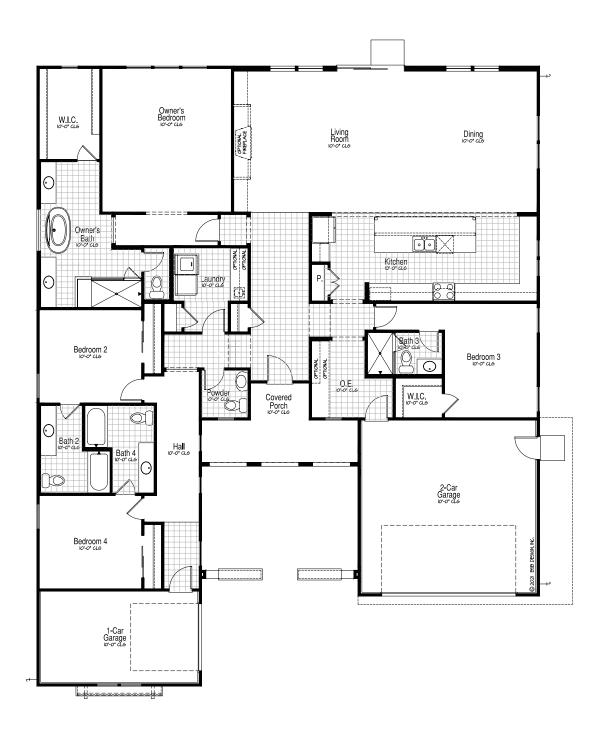
Opt. 3rd Car Garage





RESIDENCE THREE

2,906 SF



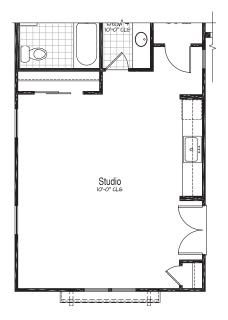
Main Floorplan

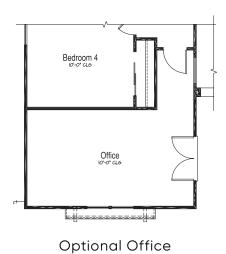


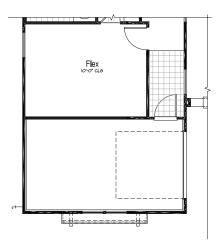


RESIDENCE THREE

2,906 SF

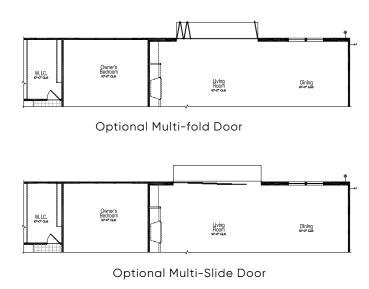


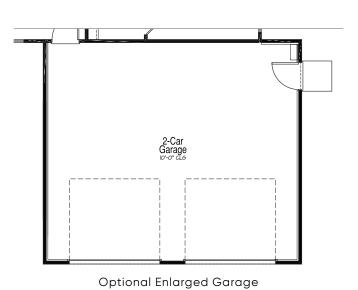




Optional Flex Room

Optional Studio





EQUAL HOUSING

BLACKPINECOMMUNITIES.COM INFO@BLACKPINECOMMUNITIES.COM 916.497.0900



BUILDING SUCCESS YEAR AFTER YEAR.

THE NATIONALS
BEST DETACHED MODEL HOME.
BEST MASTER PLAN COMMUNITY.
BEST SALES // EASING EXPEDIENCE



GOLD NUGGET AWARDS HOME OF THE YEAR.